

WELL BOARDING FACILITY CLEANING PROTOCOL

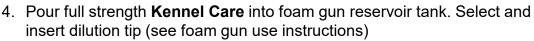
Always remove animals, food and water dishes, bedding and toys from the area before implementing the cleaning protocol.

KENNEL ENZYME CLEANING PROTOCOL



Frequency: Daily

- Remove all solid waste.
- 2. Rinse floor towards drain to remove urine and heavy soil
- 3. Flush drain.



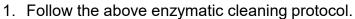
- 5. Connect spray gun to water source and reservoir tank to spray gun.
- 6. Start at the top of the cage or run and work down and out covering the entire surface.
- 7. Agitate surface to remove heavy soil buildup.
- 8. Allow the solution to stand for 3 to 5 minutes.
- 9. Rinse or squeegee solution towards the drain.
- 10. Remove puddles before reintroducing animals to the area.
- 11. Rinse any dishes, toys, etc. that may have come in contact with the cleaning solution.

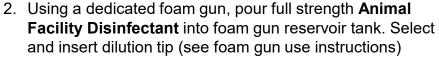




KENNEL DISINFECTING PROTOCOL

Frequency: Between boarded animals and/or once a week





- 3. Start at the top of the cage or run and work down and out covering the entire surface.
- 4. Allow the solution to stand for a minimum of 10 minutes to ensure complete effectiveness.
- 5. Rinse or squeegee solution towards the drain.
- 6. Remove puddles before reintroducing animals to the area.
- 7. Rinse any dishes, toys, etc. that may have come in contact with cleaning solution.

SAFETY:

- 1. Always wear protective gloves when using cleaning chemicals.
- 2. Always wear protective goggles when applying cleaning solutions above eye level.
- 3. Use Wet Floor Safety Signs to avoid dangerous slip and falls.
- 4. Wash hands thoroughly.











